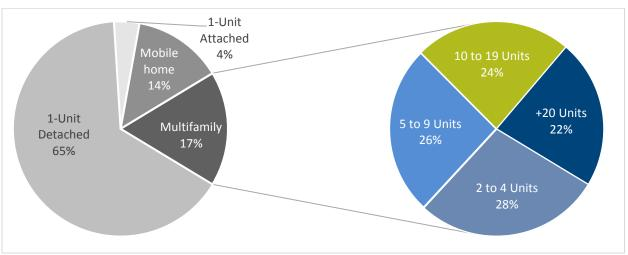
North Carolina Building Stock and Construction Data

Population (2015)	10,042,802
Population Density	187 people per sq. mile
Total Area	53,819.16 sq. miles

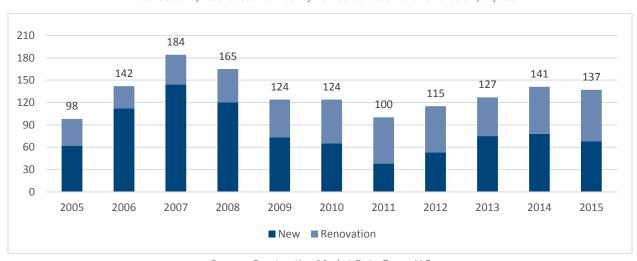
Composition of Housing Market



* This chart excludes boat, RV, and van housing units. Source: 2010-2014 American Community Survey 5-Year Estimates

Multifamily Building Construction Starts (2005-2015)

*Data labels represent total number of new construction and renovation projects

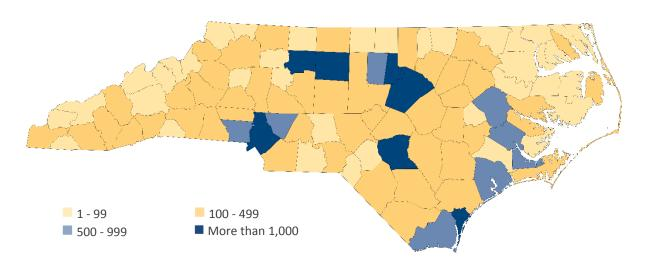


Source: Construction Market Data Group LLC



MULTIFAMILY

Multifamily Building Constructions Starts by County (2005-2015)



Multifamily Construction

From 2005 to 2015, **51 percent** of multifamily projects have been new construction and **49 percent** have been renovations.

The five counties with the highest number of multifamily construction projects include **Wake**, **Mecklenburg**, **Guilford**, **Durham and Cumberland**.

Total and Average Multifamily Project Value (2005-2015)

Project Type	Total Project Value (billions of dollars)	Average Project Value (millions of dollars)
New Construction	\$12.78	\$14.39
Renovation	\$1.06	\$3.17
State Total	\$13.84	\$13.69

Total and Average Multifamily Project Size (2005-2015)

Project Type	Total Project Area (millions sq. ft.)	Average Project Size (sq. ft.)
New Construction	124.97	140,736.85
Renovation	1.66	28,112.50
State Total	126.63	133,720.13

